Federal Foreign Office

Federal Ministry for Economic Cooperation and Development



The cooperation logo

Guidelines and parameters for design and usage

Table of contents

Introduction	
Overview	4
Colours	6
General placement guidelines	6
Visual buffer zone	7
Usage abroad in bilateral projects	
Usage	9
Dimensions	10
Placement in various media	11
Examples	
Usage abroad in multilateral projects	
Usage	18
Dimensions	18
Placement	19
Examples	
Usage abroad in unilateral projects	23
Usage	
Dimensions	
Placement	
Examples	
Photo credits	30
Publishing information	

INTRODUCTION

Introduction

The cooperation logo

The German Government's corporate design remains the foundation for all requirements, instructions and guidelines regarding the logo. The corporate design has established the Government's unique visual profile, thereby creating a basis for consistent and effective communication.

The present design guidelines set forth parameters for the cooperation logo's usage, placement, dimensions and colour palette. These guidelines are binding for all external publicity materials for both the German Government and the public agencies charged with implementing German cooperation. They may also be used in the projects of non-governmental organizations abroad if these projects are predominantly financed through federal funding as described in detail below. Further details are to be agreed between the individual ministries and the recipients of non-state development cooperation assistance.

Printed matter and all other external publicity materials which are created by implementing organizations with funds from departmental budgets of the Federal Foreign Office and/or the Federal Ministry for Economic Cooperation and Development or other ministries taking part in this initiative are to be published within the parameters of the German Government's corporate design guidelines; outside of Germany they are to bear the German cooperation logo.

The international implementing organizations' business reports, self-portrayals, and materials targeted to the acquisition of personnel and clients are exempted from the design guidelines. If such printed matter reports on projects of the Federal Foreign Office, the Federal Ministry for Economic Cooperation and Development or other ministries taking part in this initiative, the commissioning authority is to be mentioned in an appropriate manner.

Introduction

The cooperation logo

Three versions of the logo are used:

1_For bilateral projects abroad (→ page 8)

2_For multilateral projects abroad (→ page 17)

3_For unilateral projects abroad (→ page 23)

The three options described on the following pages prescribe the usage of the logo in precise detail.

Please address any questions or concerns to:

Federal Foreign Office Division 600 600-r@auswaertiges-amt.de tel. +49 (0)30 5000-2634 (administrative office)

Federal Foreign Office Division 608 608-r@auswaertiges-amt.de tel. +49 (0)30 5000-2858 (administrative office)

or

Federal Ministry for Economic Cooperation and Development (BMZ) referat220@bmz.bund.de referatk2@bmz.bund.de Version 1: Usage in bilateral projects abroad

Example: Fiji; Official language: English



Version 2: Usage in multilateral projects abroad (and in exceptional cases in bilateral projects) Example: Official language: English



Version 3: Usage in unilateral projects abroad Single version in English and German



Introduction

The combined word and figurative mark (combination mark) is comprised of a band displaying a flag (either the German flag or the German flag in combination with the host country's flag, depending on the context) and a three-line block of text. The top two lines of text are written in the relevant official language, while the bottom line is always displayed in German.

In the interest of preserving the brand's uniqueness and excellence, the use of this trademark is permitted only in the versions documented herein. Data files for use in printed and digital media are available in many languages and can be ordered from the Federal Foreign Office at:

Federal Foreign Office

Division 600 600-r@auswaertiges-amt.de tel. +49 (0)30 5000-2634 (administrative office)

Federal Foreign Office Division 608

608-r@auswaertiges-amt.de tel. +49 (0)30 5000-2858 (administrative office)

Only the provided data files may be used; the use of individual designs is not permitted.

Colours

The choice of colours is stipulated in the German Government Style Guide. The colour values of the German flag in the pictorial section of the logo are:



0c 0m 0y 90k

15c 100m 90y 5k

0c 20m 90y 0k

The colour values of the relevant host country's flag are not adjusted to the colour table in the German Government Style Guide.

The main lettering is printed in CMYK colour values 0/0/0/90. The bottom line of text is printed in CMYK 15/100/90/5.

General placement guidelines

The combination mark must be placed against a white background. It must not be placed against a busy background or directly onto a photograph or other image. When used in conjunction with a photograph, the combination mark is to be placed onto a sufficiently expansive white surface.



The combination mark must not be altered through the introduction of additional typographic elements or the omission of any of its own elements.



The combination mark must not be distorted, compressed, discoloured, truncated, adulterated, tilted or rotated.



Visual buffer zone

The cooperation logo includes a visual buffer zone where no other element can be placed.

The visual buffer zone is measured from the left edge of the flag image. The visual buffer zone (see image) is measured as half the height of the flag's left edge.

The guidelines described on this page and the previous page apply without exception to **all** versions of the cooperation logo.



USAGE ABROAD in bilateral projects

in bilateral projects


Example: Fiji




Usage

For bilateral projects (e.g. development cooperation, cultural preservation, crisis prevention), the cooperation logo is used according to the following parameters:


- As a general principle, combination mark version 1, which is tailored to the relevant host country, will be used. This version includes the flag of the host country in the figurative mark and includes one **local official language** in the block of text. The bottom line of text remains in German.
- In countries with more than one official language, the logo will be available in different versions in the different official languages. The diplomatic mission abroad will decide on a case-by-case basis which language version to use. If there is a compelling reason why more than one official language needs to be used, a special version of the logo will be provided in coordination with the Federal Foreign Office's headquarters in Berlin.
- In exceptional cases, if there are serious (e.g. political) reasons not to display the host country's flag, combination mark **version 2** can be used in consultation with the relevant German mission abroad. This version displays only the German flag. The text remains unaffected in such a case and will appear in the relevant official language (with a German bottom line of text).



in bilateral projects



Version 1 (full combination mark): Example: Germany – Cameroon, official languages English and French



in bilateral projects

Placement in various media

 In German Government print publications, materials and presentations: as a general rule, the cooperation logo will be placed beside the logo of the relevant German mission abroad and will always appear as the first logo, that is to say, it will be placed to the left of the mission abroad's logo. The cooperation logo will thereby be positioned as a "project logo" (Kampagnenlogo) or equally ranked additional logo in accordance with the German Government Style Guide, and will be positioned as prescribed in the Style Guide: http://styleguide.bundesregierung.de/Webs/SG/DE/PrintMedien/Basiselemente/Platzierung-von-Zusatzlogos/patzierung-von-zusatzlogos node.html?__site=SG.

In such cases the cooperation logo will have the following dimensions (master file):

DIN A4: 100% of the original size

DIN A5 und DIN long format: 90% of the original size

DIN A6: 85% of the original size

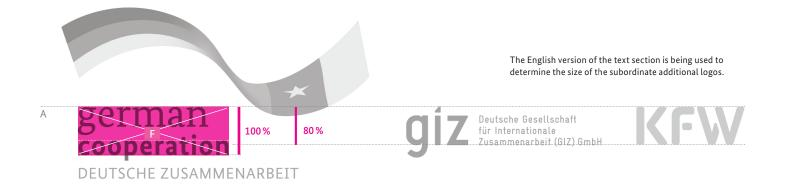
 If the guidelines of the German Government Style Guide are not applied, the cooperation logo and the equally ranked logos of partner organizations (e.g. international organizations, participating organizations in the host country) will be equal in size and position. • Subordinate additional logos will be smaller than the cooperation logo and will be placed to the right of it or beneath it. If several logos are to appear together, they will – if possible – be placed from left to right in a horizontal row along the upper edge of the text block (A) – (see illustration).

The logos of implementing organizations (e.g. GIZ or KfW) are to be placed beside or beneath the cooperation logo with the words "implemented by" in the relevant official language.

• The cooperation logo's text block (bi- and multilateral version) will determine the size of additional logos in the English language (see illustration).

The height of the resultant surface will serve as the reference size (100%). The logos of GIZ and KfW and other additional logos will be displayed at 80% of this size. It is permitted for the logos to be smaller than this size, but never for them to be larger. If two or more additional logos are used, visual balance should be taken into consideration when positioning them.

• The guidelines for general placement and the visual buffer zone are also to be respected (see pages 6-7).



in bilateral projects

Example: Invitation, DIN A5 landscape (image 60% of original)

Cooperation logo with government logo, placement as a project logo in accordance with the German Government Style Guide



Cooperation logo without government logo as main sender

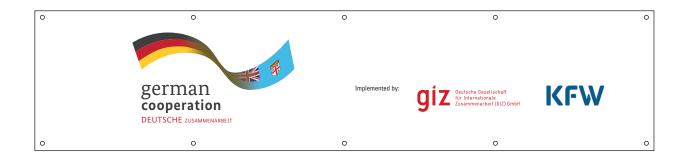


(Scale: Cooperation logo 100%, implementing organization logos and other logos 80%)

These examples show possible ways to use the logo when no relevant guidelines for the situation are provided in the German Government Style Guide.

in bilateral projects

Example: Banner, roll-up (image size greatly reduced)





(Scale: Cooperation logo 100%, implementing organization logos and other logos 80%)

in bilateral projects

Example: Signs on development cooperation offices, Mexico City, Mexico

(image size greatly reduced)



in bilateral projects

Example: Implementing organization business card

(image scale 1:1)



Both sides of the business card are used.

Front side:

The cooperation logo (bilateral or multilateral version) is positioned in the middle of the front side without any other components present. The distance from the edge of the card on all sides must be at least twice the visual buffer zone (*re. visual buffer zone, see page 7*).

As a rule, the cooperation logo is rendered in CMYK colours.

Back side:

The back side of the card is designed entirely according to the parameters and guidelines of the respective implementing organization.

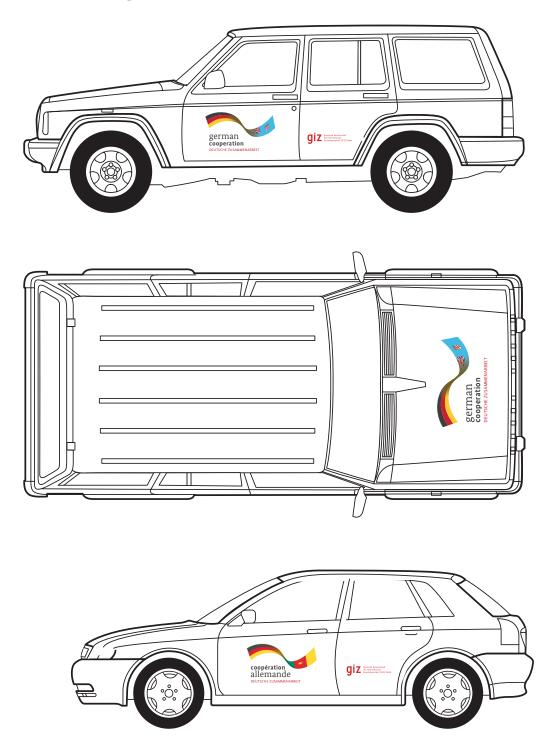


Front side, printed in colour, example of bilateral version for Cameroon, with English as the official language.

In justified, exceptional cases and in coordination with the relevant authorities the multilateral version of the cooperation logo (*see page 5*) can be used.

in bilateral projects

Example: Vehicle lettering



These examples show possible ways to use the logo when no relevant guidelines for the situation are provided in the German Government Style Guide.

USAGE ABROAD in multilateral projects

in multilateral projects

English version:



Usage

For multilateral projects (e.g. regional cooperation, collaboration with international organizations) the cooperation logo is, to the extent possible, to be used according to the following parameters:

Combination mark:

• Combination mark version 2 is to be used. This is comprised of the German flag, the word mark "german cooperation" in a language appropriate to the target country/countries, and the German bottom line of text. Dimensions

See page 10, the combination mark for bilateral projects

in multilateral projects

Positioning

• If the guidelines of the German Government Style Guide are not applied, the cooperation logo and the logos of partner organizations (e.g. international organizations, regional organizations) will be equal in size and position.

If multiple logos are used, these are to be placed in a horizontal row from left to right.


• The logos of implementing organizations (e.g. GIZ, KfW) are to be placed beside or beneath the cooperation logo with the words "implemented by" in the relevant official language. The ratio of 100% of the English cooperation logo to 80% of the implementing organization logo must be adhered to here.

The font for the additional logo is **Univers 57 Condensed** (alternatively Arial Narrow or Arial Condensed) and the font colour is black (tonal value 100%). Font licenses are to be acquired from specialized dealers, taking into consideration the operating system used.

- For precise specifications on the dimensions and placement of subordinate additional logos, see page 11.
- The guidelines for general placement and the visual buffer zone are to be respected (see pages 6-7).

in multilateral projects

Example: Banner, roll-ups (image size greatly reduced)

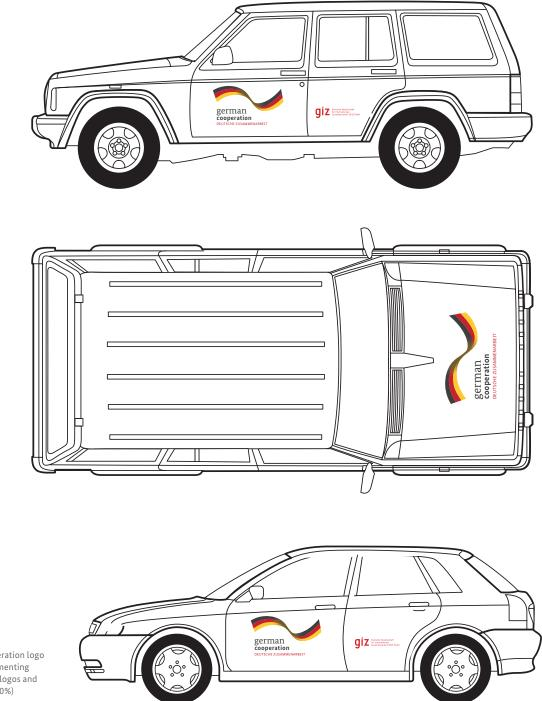




These examples show possible ways to use the logo when no relevant guidelines for the situation are provided in the German Government Style Guide.

in multilateral projects

Example: Implementing organization (GIZ) vehicle lettering



(Scale: Cooperation logo 100%, implementing organization logos and other logos 80%)

These examples show possible ways to use the logo when no relevant guidelines for the situation are provided in the German Government Style Guide.

in multilateral projects

Example: Giveaways



USAGE ABROAD in unilateral projects

INSTRUCTIONS FOR USAGE ABROAD IN UNILATERAL PROJECTS

English version:



Usage

For unilateral projects (e.g. humanitarian and emergency assistance, crisis prevention), the cooperation logo is used according to the following parameters:

Combination mark:

• Combination mark **version 3** is to be used. This is comprised of the German flag, the English word mark "german humanitarian assistance" and the German bottom line of text.

in unilateral projects



in unilateral projects

Positioning

- The guidelines for general placement and the visual buffer zone are to be respected (*see pages 6–7*). At a minimum, the cooperation logo should be placed against a plain and if possible light-coloured background.
- The logos of funding recipients and humanitarian aid organizations are to be placed beside or below the cooperation logo with the words "implemented by".

The font for the additional logo is **Univers 57 Condensed** (alternatively Arial Narrow or Arial Condensed) and the font colour is black (tonal value 100%).

• Specific requirements, especially in the context of humanitarian aid or special security conditions, will be taken into account and handled flexibly. In such exceptional cases you should consult with the relevant contact people (see page 5).

in unilateral projects

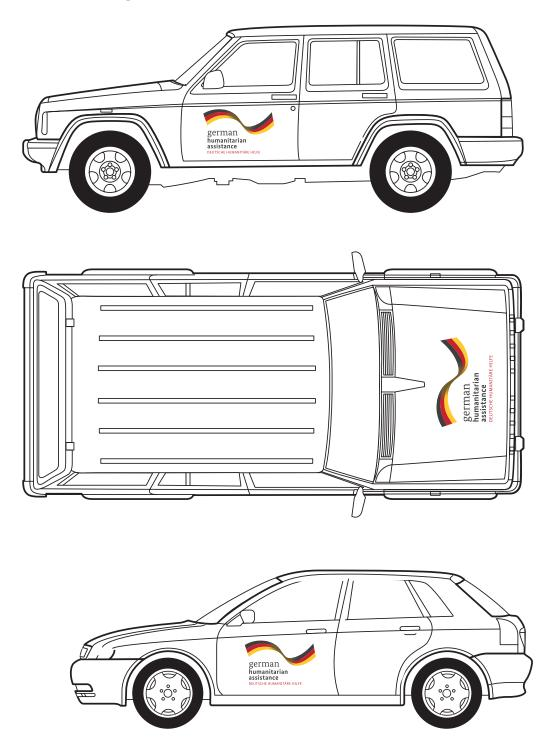
Example: Banner, roll-ups (image size greatly reduced)





in unilateral projects

Example: Vehicle lettering



These examples show possible ways to use the logo when no relevant guidelines for the situation are provided in the German Government Style Guide.

in unilateral projects

These examples show possible ways to use the logo when no relevant guidelines for the situation are provided in the German Government Style Guide.




PHOTO CREDITS

- cover: © Anterovium Fotolia.com
- page 22: © Maxim Pavlov Fotolia.com (Cap) © Stephanie Kretschmar – Fotolia.com (Mug) © WoGi – Fotolia.com (USB stick)
- page 29: left column (from top to bottom): © picture alliance/Cultura; © dpa-Report; © dpa right column (from top to bottom): picture alliance/Godong; © dpa

Published by

Federal Foreign Office Werderscher Markt 1 11013 Berlin www.auswaertiges-amt.de

Published by

Federal Ministry for Economic Cooperation and Development Stresemannstr. 94 10963 Berlin www.bmz.de